

# imc CRONOSflex

flexible • expandable • fast



Frameless modular measurement system for electromechanical testing



# imc CRONOSflex

# Experience true flexibility in test and measurement

imc CRONOSflex gives you a degree of flexibility never before possible. By simply clicking an imc CRONOSflex module, or modules, to a base unit, you've created a complete system, with exactly the number of channels you need. No cables between cards, no half empty mainframe rack, and no expansion chassis to squeeze in one more channel.

A perfect fit every time: from test stand and bench top, to mobile testing environments, the modular imc CRONOSflex measurement system provides you with the versatility you need for day-to-day changes, over a diverse range of measurement and control tasks, but without the need to make any sacrifices of performance or ease of use.

# Click mechanism - connects modules electrically and mechanically







Voltage & high voltage



Current



Temperature



Strain gauge



speed/angle



Digital input/output




IEPE/ICP acceleration



Audio



Analog output



# Enhancing your testing productivity



#### Gaining flexibility

- Frameless modular system easily adapts to changing demands of day-to-day testing in the field or on the test bench. Add, replace or relocate the modules wherever it is convenient for you, your signals and your testing
- Flexibility for remote monitoring in both centralized and Ethernet distributed networks
- · Versatile expansion modules for multi-channel, mixed signal recording



#### Saving time

- Real-time calculations, analysis and data reduction by the measurement device itself
- With the click mechanism, an optimized solution or the reconfiguration of modules can be achieved in a matter of seconds
- Fast transition between measurement setups and locations
- imc's unique breakout connectors provide quick connections for any sensor, and optional support for automatic sensor recognition (TEDS)



#### Saving money

 The modular system design allows the investment to be easily tailored, segmented and spread over long-term budget planning - yet at a very low entry price for a minimum working configuration



#### Gaining clarity & synchrony

- No cables, no screws, no fuss modules can simply be clicked together in order to expand or reorganize the system
- Due to the internal EtherCAT system bus, measurement modules are synchronized with each other. No further settings necessary



#### Gaining independence & security

- PC-less, standalone operation with internal storage. Because it can be operated PC-independent, the system maintains reliability even in harsh environments
- Intelligent power supply with optional short-term (UPS) or long-term power (Li-ion battery)
- · Reliable operation and guaranteed data integrity, even in the event of power failure

# In Practice

#### Mix-and-match test stand expansion

When managing short-run test stands that are reconfigured every few days or weeks, the ability to easily adapt test stand hardware can save days of engineering downtime. By assigning an imc CRONOS flex base unit to each of your test stands, you can mix and match the input modules as the test requires. Because the configuration and operation software automatically recognizes hardware changes, you will find it easy to adapt previous configurations — proven and etablished — into new and expanded setups, resulting in test configuration productivity gains.



#### Add channels when tests demand it

"Since our initial specification for a new test system was based on an older test concept, I suspected we were going to need more channels later on." With the lower entry-price, there's no need for a large chassis or unnecessary modules "just in case." When the time comes to expand input capabilities by adding additional modules, everything you've already invested in your current imc CRONOS flex system still works the same. With permodule prices well below complete system prices, you can always expand without breaking your budget.

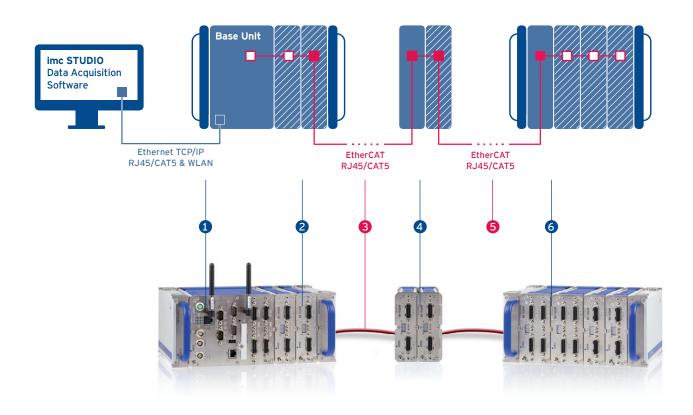


#### Distributed systems avoid analog noise

Solving the problem of signal noise and interference has never been easier. Unlike chassis-based systems, data collection and synchronization via the EtherCAT backbone of the imc CRONOSflex system can be accomplished without having the input modules installed in a mainframe chassis. Modules can be daisy-chained and distributed up to 100 meters away via noise-free standard Ethernet cable. This allows you to locate inputs and digitizers close to the signal source, especially when working in electrically "noisy" environments, like test cells and electric vehicles.



# Designed for both centralized and distributed operations



- 1 imc CRONOSflex base unit
- 2 Measurement modules "clicked" to base
- 3 Decentralized distribution up to 100m via standard CAT5 network cable
- Modules may be located wherever convenient
- 5 Optional isolated fiber optic connectivity
- 6 Distributed measurement module satellite stack synchronously connects with only one cable

# Flexible mounting

In addition to the self-supporting housings, there are matching mounting options for various applications.







e.g., 19"-rack for test stand applications



e.g., for fixed installations

# **Design Concept**

#### imc CRONOSflex base unit

The base unit is the heart of the system:

- TCP/IP Ethernet interface for system configuration and interactive data collection
- Onboard data storage on removable flash media or optional hard drive
- Onboard real-time signal processing and test control with imc Online FAMOS
- GPS (for time and/or position information) and external display connectivity
- Stand-alone startup and power-failure control logic, including several battery options



#### Two speed grades and build time options

imc CRONOSflex is available with aggregate data collection rates of either 400 kSample/s or 2000 kSample/s per system.

In addition, a base unit may be configured with CAN or other fieldbus interface extensions, digital I/O, counter and analog output extensions. The base unit options extend the general functionality of the system, detailed in the imc CRONOSflex base unit table.

#### imc CRONOSflex modularity

With up to 100kSample/s per channel, integrated signal conditioning and sensor power supplies, imc CRONOSflex modules are up to the toughest data acquisition challenges, while performing under demanding environmental conditions. The input modules are compatible with virtually every physical sensor and signal type, and integrate not only sensor signal conditioning, but also filtering and digitizing in a single, compact, field-swappable unit.

#### Digital I/O, analog output and control

Logging of analog inputs is only part of the story when it comes to complete test systems. As with all imc data acquisition systems, imc CRONOSflex is also well-suited to interact with the test environment, including discrete digital inputs and outputs, as well as analog outputs (e.g., proportional control) and CAN I/O.





### Real-time functionality at your fingertips

One of the core concepts of all members of the imc CRONOS familiy is integrated synchronous control: an extensive array of real-time functionality.

Control signals and simple logic are often handled without the need for any programming, directly through imc's powerful trigger engine.

For advanced real-time analysis and control, imc Online FAMOS is available as an enhancement. This option provides the capability of handling tasks ranging from basic statistical operations, such as minimum/maximum, average and RMS, to more demanding calculations, such as FFT spectral analysis, signal classification (fatigue analysis) and order tracking. Virtual channels are computed on the fly, in real time.

In addition, imc Online FAMOS extends the capability of your system to easily create PLC-like control functionality with minimal specialized knowledge. Incorporating responsive real-time and closed loop control (incl. PID), the system can thus handle complete test stand automation.

# One software for the entire testing process

# imc STUDIO - the modular software for measurement, control and automation

Whether you want to use your imc imc CRONOSflex in a "black box" configuration for easy data acquisition, or you want to set up Live-Monitoring on hundreds of channels during prototype testing, or you want to create a complete test stand automation routine with its own control panel - with imc STUDIO, you have full control over the entire measurement process.

# Configuration & measurement

#### imc STUDIO Setup

- Simple measurement device selection
- Clear configuration of all hardware settings
- Intelligent trigger machine
- Flexible, real-time calculations
- Structured project management

# Visualization & displays

#### imc STUDIO Panel (Standard)

- Versatile imc Curve Window configurations (2D/3D)
- Display live video
- Freely customize control & display elements per drag & drop
- Create reports
- Data browser for navigating through large volumes of data

# Testing sequences

#### imc STUDIO Sequencer

- Automation of test and evaluation procedures
- Configuration per Drag & Drop
- From sequence control to automated data evaluation and report creation
- imc FAMOS & MATLAB interface

#### **User interface**

### imc STUDIO Panel (Professional)

- Intelligent instruments (Widgets) and control elements
- Individually customizable GUIs
- Additional application-oriented components for user interfaces
- Full-screen display
- User rights management

# Test stand automation

#### imc STUDIO Automation

- Real-time automation platform
- Graphical design environment for test stands and test setups per Drag & Drop or notation
- imc hardware provides the necessary deterministic timing
- Threshold monitoring in the background


# Efficient system integration

- Integration of DLLs
- Scripting engine (.Net)
- Integrated workbench
- Connection to 3rd-party devices
- Implement your own data-stream analysis
- LabVIEW interface (VI's)
- DIAdom interface

imc STUDIO Standard

imc STUDIO Professional

imc STUDIO Developer



# Live data analysis

#### imc Online FAMOS

- Analyze and calculate live data streams
- "Immediate results" during the running measurement
- Autarkic in the device (imc Online FAMOS)
- Simple syntax

# **Analysis & documentation**

imc FAMOS

- Powerful data analysis and documentation
- Full range of pre-defined calculation functions
- Create multi-layer macros
- Create user-defined GUIs
- Control large amounts of data

### Video integration

# imc STUDIO Video

- Time-synchronized video and measurement data acquisition
- Pre-trigger function
- Up to 4 simultaneous video cameras
- 2 redundant channels per camera with independent sampling and trigger settings (monitor channels)

# Webserver

imc REMOTE

- Configurable homepage for displaying and operating imc measurement devices
- Platform-independent device access with standard internet browser
- Web Design Wizard for creating individual web
- Supports https (SSL) for secure connection

# Sensor management

# imc SENSORS

- Management of any sensor
- Measurement channel configuration from sensor database per Drag & Drop
- Descriptions from TEDS

# **Remote Testing**

imc LINK / imc WEBDEVICES

- Remote connection for imc measurement systems
- Automatic measurement data transfer to the PC or server
- Automated evaluations
- GPS data on map background
- Turnkey solutions including IT

Additional software

imc STUDIO Plug-In

# imc CRONOSflex Details

# imc CRONOSflex base unit

	CRFX-400	CRFX-2000G
General	400 1.0	2000 1.5
Aggregate sampling rate	400 kSps	2000 kSps
Operating conditions	•	0
Standard operating temp. range	0	0
Extended temp. range (incl. condensation)		
Shock and vibration rating	MIL 81	.0F (40g)
Connectivity	100 MBit	1 CD:+
Ethernet		1 GBit
W-LAN (WiFi) IEEE 802.11.g (54 Mbit/s)	0	0
Dual antenna IEEE 802.11.n (300 Mbit/s)		0
Wireless UMTS, 3G, 4G	0	0
EtherCAT distributable system bus		•
GPS connection port	•	
Display connection port		•
Remote controlled main switch		•
Programmable status feedback (LEDs)	•	•
Isolated SYNC signal	•	
Data storage		
CF card slot (Compact Flash)	•	
CFast card slot		•
USB 2.0 host port (external removable storage)		•
Storage on PC / network drive	•	•
Hard disk (internal)	0	0
Stand-alone capabilities		
PC independent complex trigger functionality	•	•
Onboard real-time data analysis (imc Online FAMOS)	•	•
Autarkic PC-less operation, self start		
Synchronization & clock		
Master-slave between different imc systems		•
NTP network based synchronization	•	•
Via external GPS signal		•
Via external IRIG-B & DCF-77 signal	•	•
Field bus extensions		
CAN	0	0
LIN	0	0
FlexRay	0	0
MVB	0	0
ARINC	0	0
XCPoE	0	0
EtherCAT Slave	0	0
Multi-functional I/O extension of base unit	_	
Digital in/out, pulse counter, analog out	0	0
Power supply		
DC input 10V to 50V		•
AC/DC adapter (110 to 230VAC)		
Supply of remote modules via Power-over-EtherCAT		•
Data integrity upon power fail		•
UPS (lead gel battery)	0	0
UPS (extended capacity Li-Ion)	0	0



# imc CRONOSflex analog amplifier modules

	si	ze	connector	connector speed voltage mode		cur	rent	ten	пр	ICP,	char	ge, s	uppl	lies		bri	dge	mod	e								
module name CRFX/xxx	channels	width (type)	standard connector	LEMO version available	TEDS	max. sampling rate (per channel)	signal bandwidth (-3dB)	isolated voltage mode	min. voltage range (mV)	voltage up to 10 V	voltage up to 50/60 V	voltage up to 1000 V	20 mA internal shunt	20mA shunt plug	Thermocouple (TC)	RTD (PT100)	ICP mode integrated	Charge mode integrated	ICP plug	sensor supply	(per channel)	full bridge	half bridge	quarter bridge	DC excitation	AC excitation (CF)	single SENSE double SENSE
Voltage measur	_																			$\circ$							
LV3-8	8	1	DSUB-15	0		100 kHz	11 kHz		5					•					0	0							
Voltage & tempe																			$\circ$								
ISO2-8	8	1	DSUB-15	0		100 kHz	11 kHz		50										0	0							
ISO2-8-2T	8	2	Thermo			100 kHz	1 kHz																				
IS02-16-2T	16	2	Thermo			100 kHz	2 kHz													_							
IS02-8-L	8	2	LEMO.1B			100 kHz	11 kHz		50											0							
ISOF-8	8	1	DSUB-15	0	•	100 kHz	48 kHz		50							•			0	0							
HISO-8-L	8	3	LEMO.1P REDEL			100 kHz	11 kHz		50																		
HISO-8-8T-L	8	3	LEMO.2P REDEL			100 kHz	1 kHz																				
High voltage me		_	600V CAT III																								
HV-4U (U-chan)	4	3	Banana			100 kHz	14 kHz	-	2,500	•																	
HV-2U2I (I-chan)	4	3	Banana/ Terminal blocks		•	100 kHz	14 kHz	•	2,500/ 50	()																	
Audio & vibratio	n mea	suren	nents																								
ICPU2-8	8	2	BNC			100 kHz	48 kHz		5																		
AUDIO2-4	4	2	BNC		•	100 kHz	48 kHz		5																		
AUDIO2-4-MIC	4	2	BNC, LEMO.1B			100 kHz	48 kHz		5																		
Charge																											
QI-4	4	2	BNC			100 kHz	48 kHz		5																		
Bridge & strain	gauge	meas	urements																								
BR2-4	4	1	DSUB-15	0		100 kHz	14 kHz		5											()							• •
B-8	8	2	DSUB-15	0		100 kHz	48 kHz		5										0								
BC-8	8	1	DSUB-26-HD			100 kHz	48 kHz		5					<b>(</b> \pm)													
DCB2-8	8	2	DSUB-15	0		100 kHz	5 kHz		5	•									0								
DCBC2-8	8	1	DSUB-26-HD			100 kHz	5 kHz		5					<b>(★)</b>													•
For universal us	е																										
UNI2-8	8	2	DSUB-15	0		100 kHz	48 kHz		5										0								•
UNI-4	4	1	DSUB-15	0		100 kHz	48 kHz		2.5										0								•

#### imc CRONOSflex DIO, pulse counter, DAC modules

inic eronositex bio, paise counter, bac inodules													
		size connector digital I/O						DAC		counter			
	module name CRFX/xxx	width	standard connector	input Bits	high voltage	output Bits	high current	analog outputs	counter inputs	quadrature mode chan	counter frequency	analog sin/ cos mode	
	Base unit extension												
	DI16-DO8-ENC4	+40mm	DSUB-15	16		8			4	2	32 MHz		
	DI8-D08-ENC4-DAC4	+40mm	DSUB-15	8		8		4	4	2	32 MHz		
	flex modules: pulse cou	nter											
	HRENC-4	1	DSUB-15						4	4	256 MHz		
	flex modules: digital I/C	), DAC (											
	DI2-16	1	DSUB-15	16									
	DI2-32	2	DSUB-15	32									
	DO-16-HV (110V)	2	Terminal blocks	16									
	DO-16-HC	1	DSUB-15		16								
	DO-32-HC	2	DSUB-15			32							
	DI2-16-DO-16-HC	2	DSUB-15	16		16							
	DAC-8	1	DSUB-15					8					
	DO-16-HC-DAC-8	2	DSUB-15			16		8					

### TEDS support

(Transducer Electronic Data Sheet)

imc CRONOSflex modules support direct read/write of TEDS sensors, including imc's TEDS Clip. Connectors: TEDS interfaces require either the ACC /DSUBTEDS-x variants of our connectors or per-channel connectors such as Lemo. "IEPE" type TEDS is supported in audio modules with direct BNC input connectors.

#### Digital I/O


galvanically isolated, configurable to 24V/5V (TTL/CMOS ) Level, output: 0.7A sink, high current: sink and source 0.7A

# **Pulse Counter**

full analog input conditioning: 500 kHz analog bandwidth, differential input, analog filter, software adjustable threshold levels **Modes:** event counter, time, frequency, speed, RPM differential and absolute angle and displacement







# imc Meßsysteme GmbH

Voltastraße 5 13355 Berlin Germany

Tel.: +49 (0)30 - 46 70 90 26 Fax: +49 (0)30 - 463 15 76 hotline@imc-berlin.de www.imc-berlin.com